
72.5kV-252kV Outdoor Porcelain Termination



Type/Applications:

Oil-filled type: WYJZWY4(Dry type: WYJZWG4): Meet with requirements of pollution class IV

Max.system voltage: 72.5kV, applicable to 120 ~1600mm² Max.system voltage: 126kV, applicable to 240 ~1600mm² Max.system voltage: 145kV, applicable to 240 ~1600mm² Max.system voltage: 252kV, applicable to 400 ~2500mm²

Features:

1. Stress cone is injection-molded by imported EPDM rubber. Secured by the spring cone carrier, our stress cone is designed with a stress cone cover so as to be isolated from insulated agent (avoiding poor contact between stress cone and cable outer semi-conductive layer or elastic relaxation due to stress cone ageing) ensures excellent electrical property.

2. Multi-layer sealing construction avoids water or oil leakage during operation and prolongs service life of termination.

3. Rain sheds of various sizes on terminations well prevent pollution flashover.

4. Porcelain insulator, made of high strength inorganic material, demonstrates good performance in weather resistance, antitracking, arc-erosion resistance as well as hydrophobicity.

5.Type tested according to IEC 60840, GB/T11017, IEC 62067, GB/T18890.

Cable Lug Palm Specification of Porcelain Termination

Max. system voltage	Cable Nominal Cross-section	Lug hole distance (C) (mm)	Connecting hole of lug Q(mm)	Palm width of cable lug D (mm)	Palm length of cable lug L (mm)
72.5kV	120 mm ² -400mm ²	35	14	63	80
	500 mm ² -800 mm ²	45	14	80	100
	1000 mm ² -1600 mm ²	50	17	100	110
126kV-145 kV	240 mm ² -400mm ²	35	14	63	80
	500 mm ² -800 mm ²	45	14	80	100
	1000 mm ² -1600mm ²	50	17	100	110
252 kV	400 mm ² -800mm ²	45	14	80	100
	1000 mm ² -1600mm ²	50	17	100	110
	2000 mm ² -2500mm ²	50	18	125	140

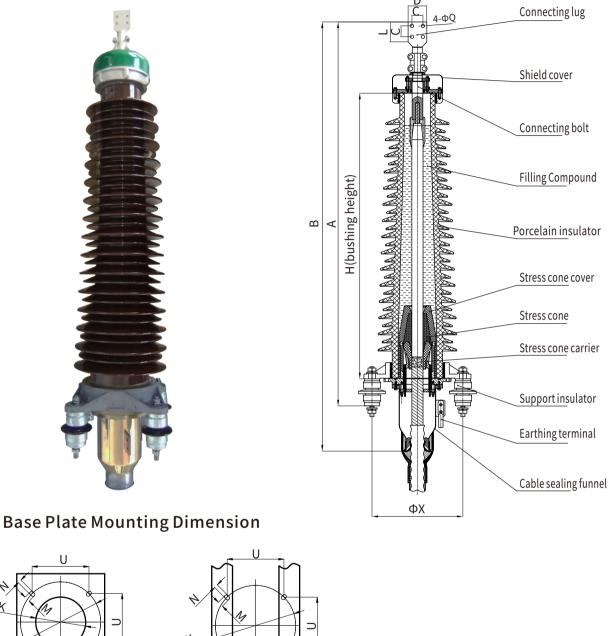
Base Plate Mounting Dimension

Max. system voltage	N(mm)	M(mm)	K(mm)	U(mm)	X(mm)
72.5kV-145kV	21	30	270	318	450
252 kV	32	40	450	566	800

Outline Dimension

Max. system voltage	H(mm)	A(mm)	B(mm)	
72.5 kV	1050	1550	1770	
126 kV	1410	1910	2130	
145 kV	1570	2070	2290	
252 kV	2700	3210	3395	

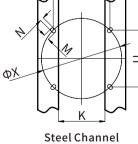
Structure Diagram



Flat Plate

ΦK

ØY



Notice When Ordering:

1.Cable configuration and the cross-sectional area of earth wire shall be submitted when ordering.

2. Feel free to contact our sales manager before ordering if you have any special requirements.